

#### The Rose and Crown, Newport Pagnell CGA Demographic Data

Understand the profitability and importance of different consumers

#### The Rose and Crown CGA 2000m radius

The report below lists the categories and indicates the types of consumer that you should attract in your marketing strategy by both target % and index to base (where the site compares to the national average). We have listed the key target customers to the left. The following slides tells you who they are.



#### Data Set: MATCH - Consumer Segmentation by CGA

Target: Rose & Crown, NEWPORT PAGNELL, MK16 0EG: 2000 metres Radius

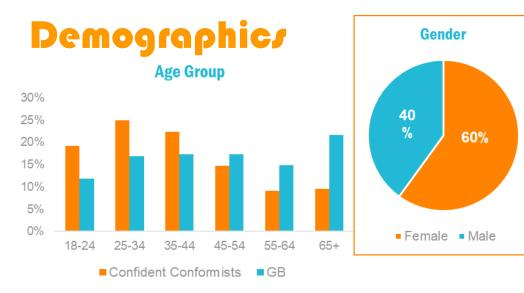
Base: \*GB: GB Outline

Variable	Target Value	Target %	Base Value	Base %	Index To Base	
C01 - Confident Conformists	2,593	15.18	9,583,035	15.35	98.95	•
C02 - Comfortable Sceptics	2,807	16.44	8,713,823	13.95	117.80	••
C03 - Mainstream Minded	1,664	9.74	6,388,194	10.23	95.26	•
C04 - Cost Conscious Champions	2,118	12.40	7,857,998	12.58	98.57	•
C05 - Carefree Dolce Vitas	1,427	8.36	4,527,939	7.25	115.25	••
C06 - Family Pit Stoppers	1,189	6.96	4,593,126	7.35	94.67	•
C07 - Trending Tastemakers	1,418	8.30	5,955,829	9.54	87.07	••
C08 - Steadfast Sippers	1,199	7.02	4,164,917	6.67	105.28	•
C09 - Sparkling Socialisers	1,353	7.92	5,223,569	8.36	94.72	•
C10 - Business Class Seekers	1,309	7.67	5,441,256	8.71	87.97	••
Total Population (MATCH)	17,077	100.00	62,449,686	100.00	100.00	

# Confident Conformist

Olivia is fairly comfortably well off, she follows trends and regularly eats out, often in a pub restaurant with a delicious glass of wine.





# 25% are 25-34 years old 48% are parents 55% are white collar

#### Behaviours & Attitudes

59% Eat out weekly
40% drink out weekly
72% check social media regularly
76% take a keen interest in food & drink

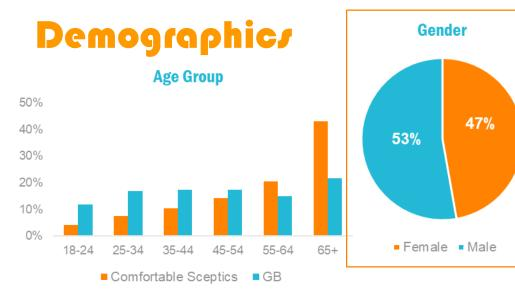


## Comfortable Sceptics

Larry is a 'Comfortable Sceptic'. He is retired with time on his hands he regularly seeks out coffee shops during shopping trips with his wife choosing familiar places as they he is wary of trying something new.







43% are 65 and over
17% are parents
44% are retired

#### Behaviours & Attitudes

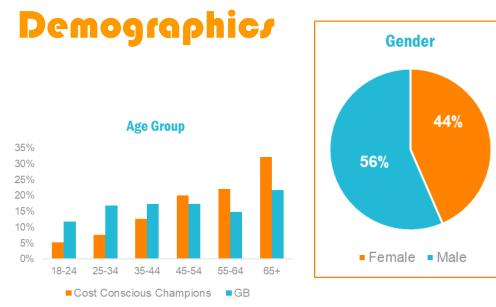
5 % eat our weekly
6% drink out weekly
52% check social media regularly
43% take a keen interest in food & drink

# Cost Conscious Champion

June is unfussy but wary of trying somewhere new, she always looks carefully at the price. However they she is a strong advocate of places she enjoys.







# Behaviours & Attitudes

27% eat out weekly
20% drink out weekly
38% check social media regularly

**54%** take a keen interest in food & drink

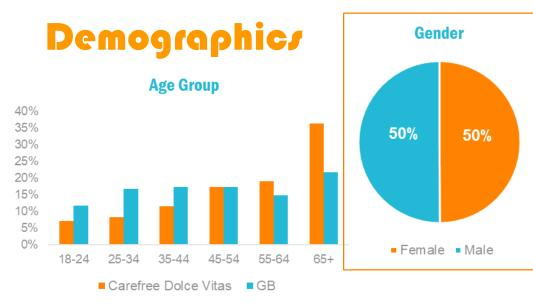
32% are 65 and over
24% are parents
36% are retired

## Care free Dolce vita

Terry kids have flown the nest, discerning and health conscious he frequently enjoy meals out with family and friends, invariably with a glass of wine







### Behaviours & Attitudes

- **36%** eat out weekly
- 8% drink our weekly
- **38%** check social media regularly
- **49%** take a keen interest in food & drink

36% are 65 or over
22% are parents
38% are retired